GALLUP®

MANY FACES OF GLOBAL MIGRATION

Neli Esipova and Anita Pugliese

Gallup World Poll

April 4, 2013



COPYRIGHT STANDARDS

This document contains proprietary research, copyrighted materials, and literary property of Gallup, Inc. It is for the guidance of your company only and is not to be copied, quoted, published, or divulged to others outside of your organization. Gallup[®], and Gallup Poll[®] are trademarks of Gallup, Inc. All other trademarks are the property of their respective owners.

This document is of great value to both your organization and Gallup, Inc. Accordingly, international and domestic laws and penalties guaranteeing patent, copyright, trademark, and trade secret protection protect the ideas, concepts, and recommendations related within this document.

No changes may be made to this document without the express written permission of Gallup, Inc.

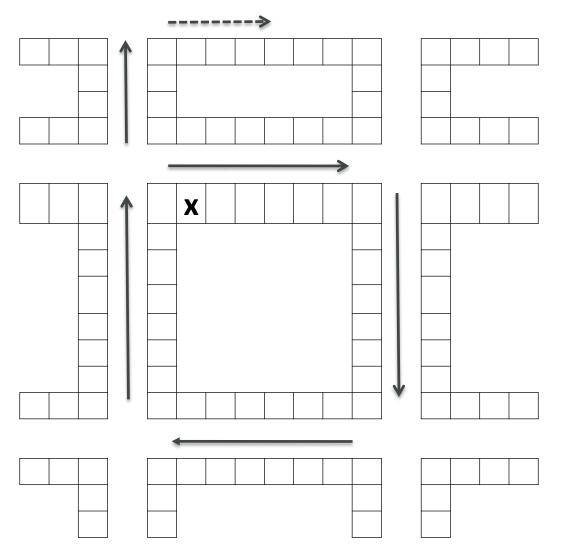


GALLUP WORLD POLL

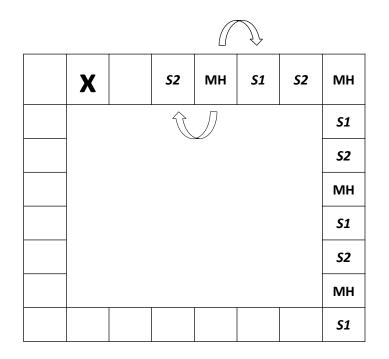
- Annually polling between 120-150 countries covering over 98% of the World's adult population.
- Interviewed more than 1 million adults worldwide
- Nationally representative samples of size 1000 or greater of adult population 15+
 - In countries where data is collected face-to-face multi stage stratified cluster samples
 - In countries where data is collected over telephone RDD or nationally representative list of phone numbers
- Rigorous measurement methodology



RANDOM ROUTE PROCEDURES



RANDOM ROUTE PROCEDURES





CORE TOPICS

- Wellbeing
- Law and Order
- Governance
- Economics
- Jobs/employment
- Entrepreneurship
- Community Attachment
- Migration and remittances

- Food and Shelter
- Infrastructure
- Health
- Social Networks
- Civic Engagement
- Country Stability
- Environment

GALLUP

HOUSEHOLD INCOME

• On average, 53% of a country's population account for the lowest 20% of income.

Percent of population holding cumulative HH income	
5 th quintile (highest)	3.5%
4 th quintile	8%
3 rd quintile	14%
2 nd quintile	22%
1 st quintile (lowest)	53%

- Avg across 132 countries, data collected in 2008-2012 to date
- HH income in real 2010 International Dollars (World Bank ppp), survey interviews ranked by HH income per capita within country



EMPLOYMENT

Labor Force Participation Rate	61%
Employed full time for Employer (among workforce)	42%
Unemployed (among workforce)	8%
Underemployed (among workforce)	18%



GALLUP STUDIES APPROACH THE MIGRATION TOPIC FROM MULTIPLE PERSPECTIVES

- Residents' desire/plan/preparation to go abroad for temporary work and study, or to move away permanently
- > Wellbeing of first generation migrants
- Personal gains and losses of migration
- > Diaspora
- > Labor migration flow (registered and unregistered)
- Social networks abroad
- > Attitudes toward migrants in destination countries
- ➢ Remittances
- Internal migration
- Second generation migrants

GAL

FUTURE OF MIGRATION

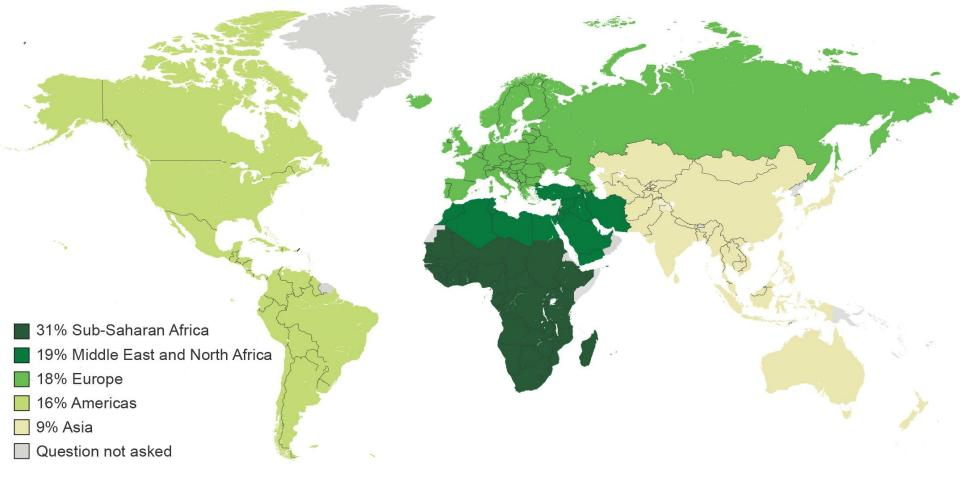
Desire

- Ideally, if you had the opportunity, would you like to move permanently to another country, or would you prefer to continue living in this country?
 - 1. Like to move to another country
 - 2. Like to continue living in this country
 - 3. (Don't Know)
 - 4. (Refused)

The analysis of adults' desire to move to another country permanently is based on 501,366 interviews aggregated across multiple surveys (2010 - 2012) in 154 countries.



APPROXIMATELY 630 MILLION ADULTS WORLDWIDE (13% OF ADULT POPULATION) WOULD LIKE TO MOVE ABROAD PERMANENTLY*



riojecteu numbers based on percentages expressing a desire to move to a specific country.

Copyright © 2013 Gallup, Inc. All rights reserved

Copyright © 2009-2010 Gallup,

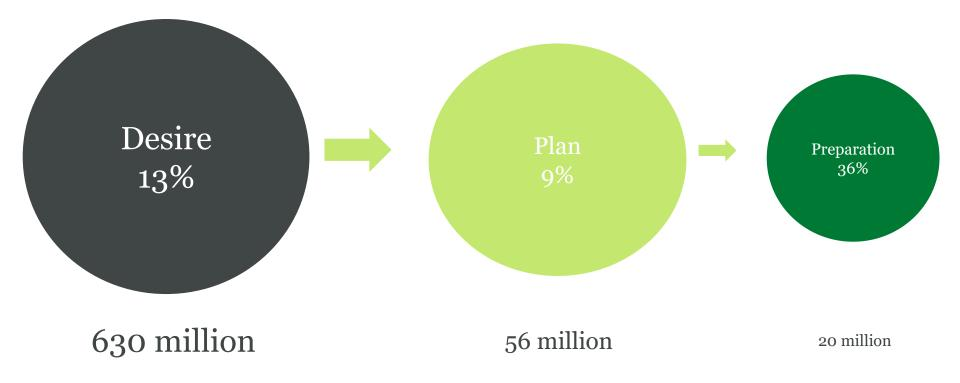
WHO DIFFERENT COUNTRIES ATTRACT?

≻ USA vs. Canada

- > U.S. appeals more to the youngest and less educated
- > Canada to slightly older and more educated
- Saudi Arabia vs. UAE
 - > Saudi Arabia attracts older and less educated
 - > UAE younger and more educated
 - Vast majority of adults who wants to move to Saudi Arabia are Muslims – 95%, to UAE – 66% are Muslims

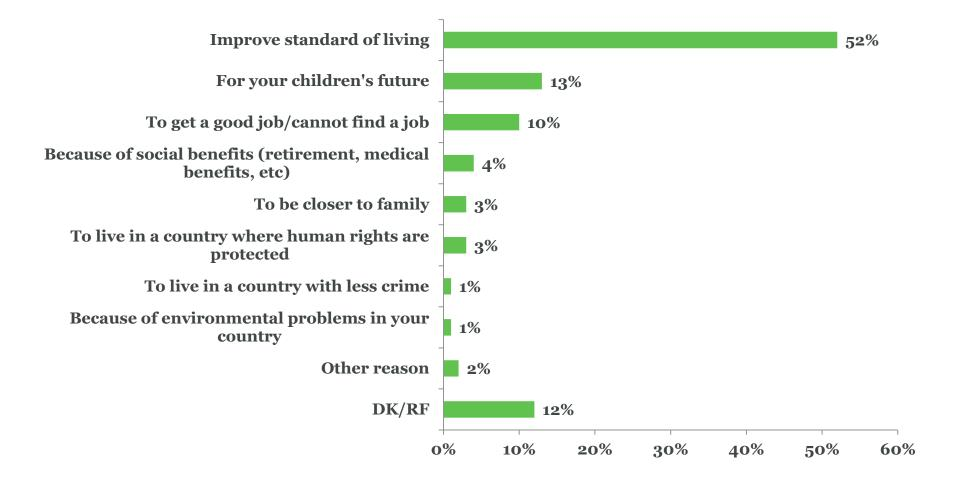
GALI

WORLD DESIRE FOR PERMANENT MIGRATION VS. PLAN VS. PREPARATION



GALLUP[°]

CIS COUNTRIES: MAIN REASON FOR DESIRE TO MOVE TO ANOTHER COUNTRY PERMANENTLY



GALL

WELLBEING OF MIGRANTS

WELLBEING OF MIGRANTS VS. NATIVE BORN

 \succ 15 EU member states:

Austria, Belgium, Denmark, Finland, France, Germany, Greece, Ireland, Italy, Luxemburg, Netherlands, Portugal, Spain, Sweden, United Kingdom

- 25,380 interviews collected with individuals aged 15 and older via telephone and face-to-face between 2009-2010
- > Native born vs. Long-timer migrants vs. Newcomers
- Migrants experiences in several domains: subjective wellbeing, physical, financial, career, social, religion, community, and national institutions

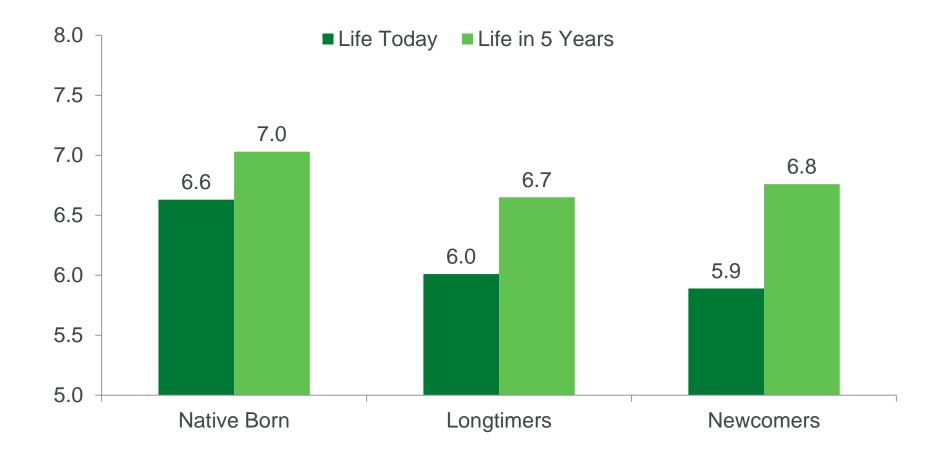


ESSENTIAL ELEMENTS OF WELLBEING





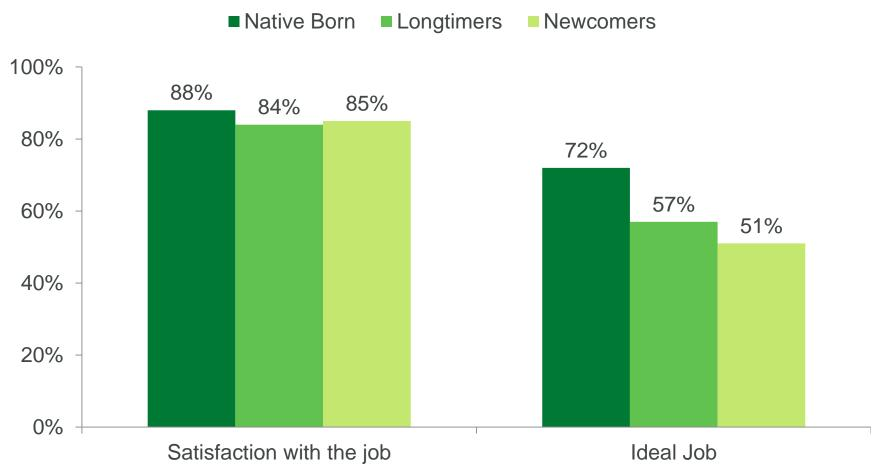
SUBJECTIVE WELLBEING: EU MIGRANTS' SUBJECTIVE WELLBEING LOWER THAN NATIVE BORN



The Cantril Self-Anchoring Striving Scale

GALLUP

CAREER: WHILE JOB SATISFACTION IS HIGH FOR ALL GROUPS, EU MIGRANTS ARE FAR LESS LIKELY TO SAY THEIR JOB IS IDEAL

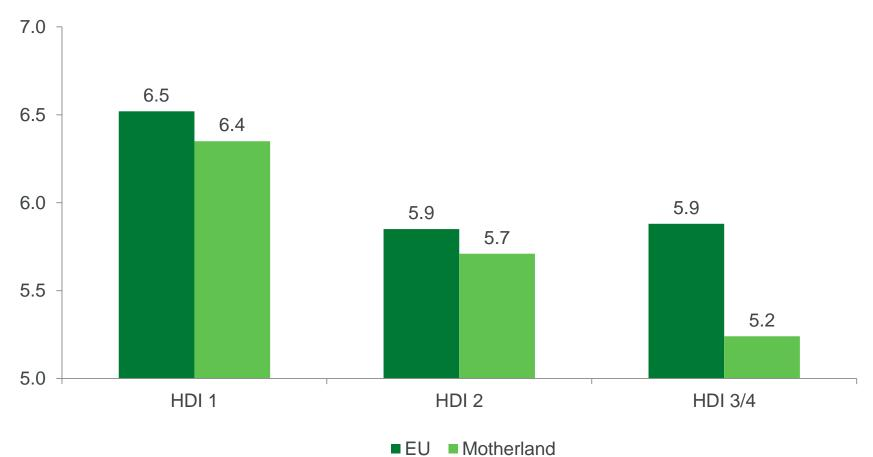




Gains and Losses of Migration to EU Countries

The purpose of this analysis was to try and predict how different the life experiences would have been for the migrants had they stayed back in their home countries.

GAINS AND LOSSES OF MIGRATION TO EU: LIFE TODAY

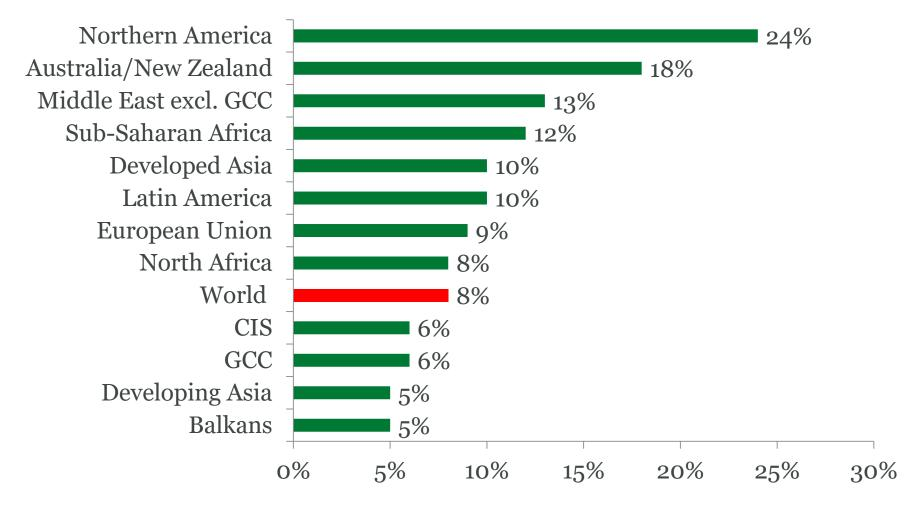


The Cantril Self-Anchoring Striving Scale

INTERNAL MIGRATION



DID YOU MOVE FROM ANOTHER CITY OR AREA WITHIN THIS COUNTRY IN THE PAST FIVE YEARS?



N. Africa – Does not include Egypt

GALLIP

INTERNAL MIGRATION

- Across regions the following groups are more likely to move within the country:
 - > Younger people
 - Educated people
 - > Those who receive financial help within the country
 - First generation migrants (19% vs. 8%)

Internal migrants:

- ➤ More likely to move again in the next 12 months
- > More likely to desire to permanently move abroad
- More likely to have though about starting a business and to be planning to start a business



GAI

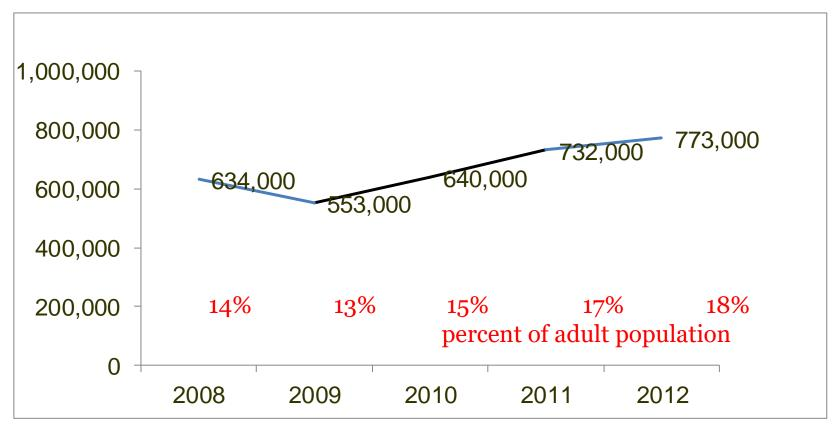
ESTIMATION OF LABOR MIGRATION IN CIS COUNTRIES





TAJIKISTAN: NUMBER OF TEMPORARY WORKERS ABROAD 2008-2012

Thousands



GALLUP

TAJIKISTAN: PROFILE OF TEMPORARY WORKERS ABROAD 2012

Average Number of Temporary Workers : 1.53 per household

Gender: Male 95% Female 5% Average Age: 31 years old

Top Destination Countries:	Russia – 98%
Top Destination Regions:	CIS 99%

Education	2012 Temporary Worker	Country Census
Primary	1%	6%
Incomplete Secondary	9%	19%
Secondary	74%	59%
Secondary Vocational/Incomplete Higher	11%	8%
Higher	6%	8%

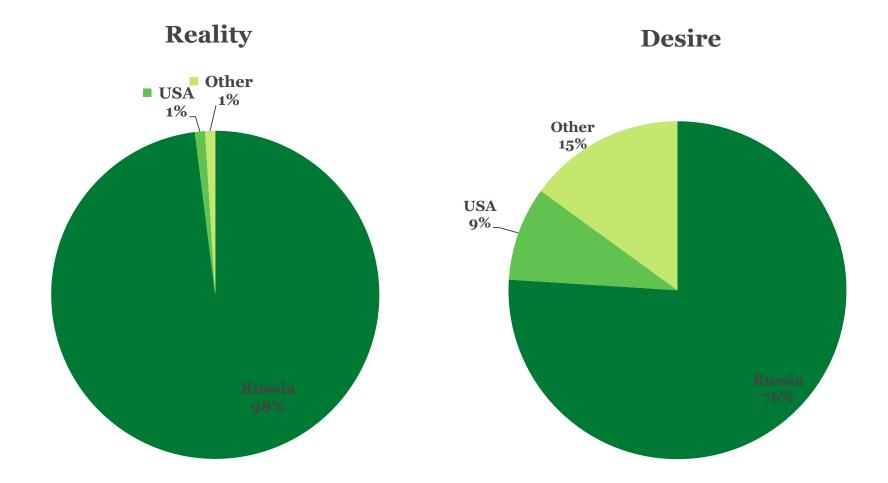
GALLUP

TAJIKISTAN: PROFILE OF TEMPORARY WORKERS ABROAD AND THOSE WHO DESIRE TO MOVE 2012

	Reality	Desire	Country Census
AGE	31	29	
GENDER			
Male	95%	74%	50%
Female	5%	26%	50%
EDUCATION			
Primary/Incomplete Primary/No Education	1%	3%	6%
Incomplete Secondary	9%	20%	19%
Secondary	74%	56%	59%
Secondary Vocational/Incomplete Higher	11%	13%	8%
Higher	6%	8%	8%

GALLUP[°]

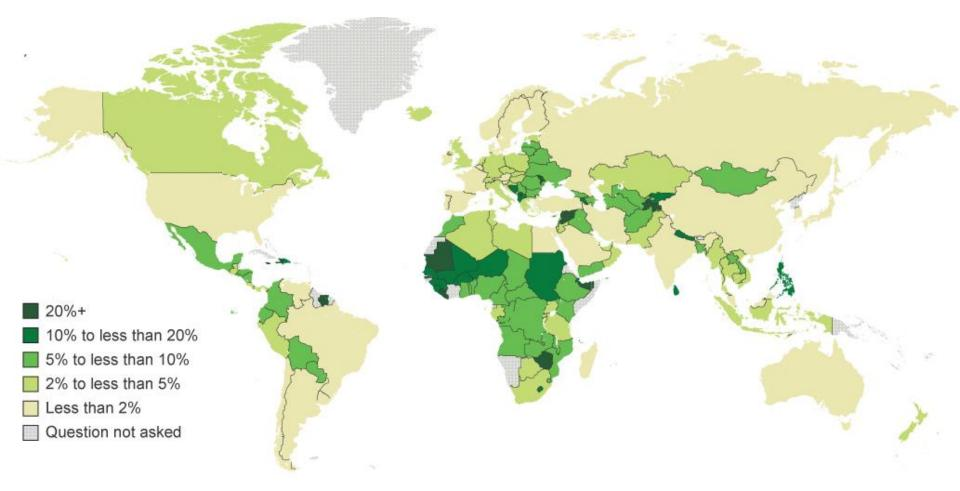
TAJIKISTAN: GAP BETWEEN WHERE PEOPLE WANT TO GO FOR TEMPORARY WORK AND WHERE THEY ACTUALLY GO – 2012





REMITTANCES

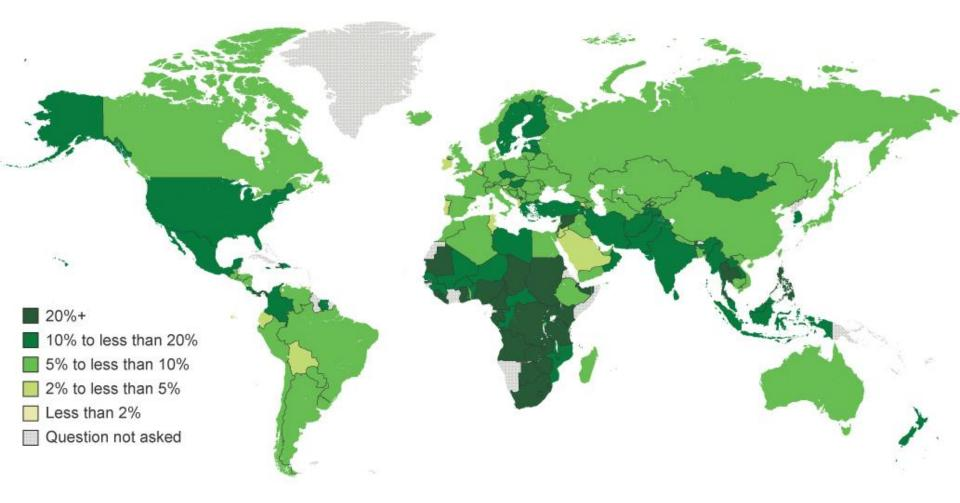
PERCENTAGE RECEIVING INTERNATIONAL REMITTANCES



In the past 12 months, did this household receive help in the form of money or goods from another individual living inside this country, living in another country, both, or neither?



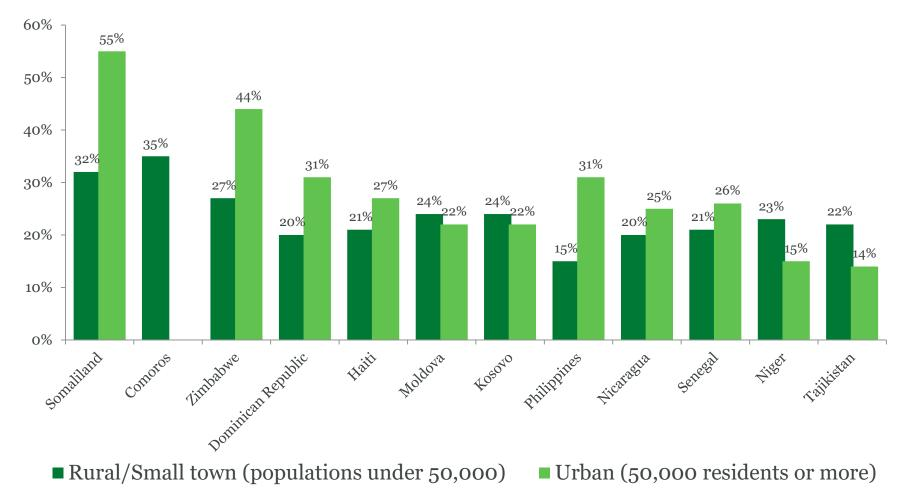
PERCENTAGE RECEIVING DOMESTIC REMITTANCES



In the past 12 months, did this household receive help in the form of money or goods from another individual living inside this country, living in another country, both, or neither?



COUNTRIES WHERE MORE THAN 20% RECEIVE INTERNATIONAL REMITTANCES

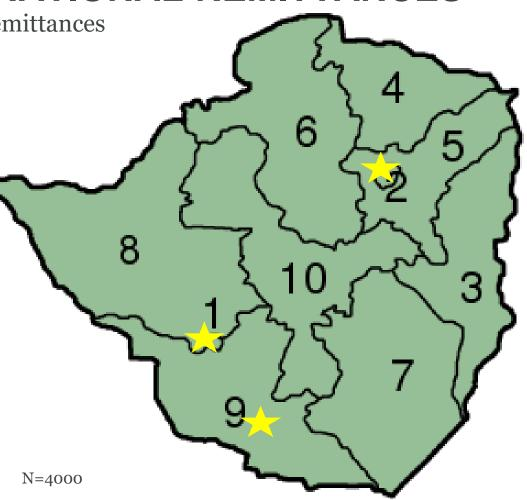




ZIMBABWE BY PROVINCE: PERCENT RECEIVING INTERNATIONAL REMITTANCES

29% receive international remittances

1 Bulawayo (city)	<mark>53%</mark>
2 Harare (city)	<mark>40%</mark>
3 Manicaland	23%
4 Mashonaland Central	27%
5 Mashonaland East	21%
6 Mashonaland West	16%
7 Masvingo	26%
8 Matabeleland North	29%
9 Matabeleland South	<mark>39%</mark>
10 Midlands	25%



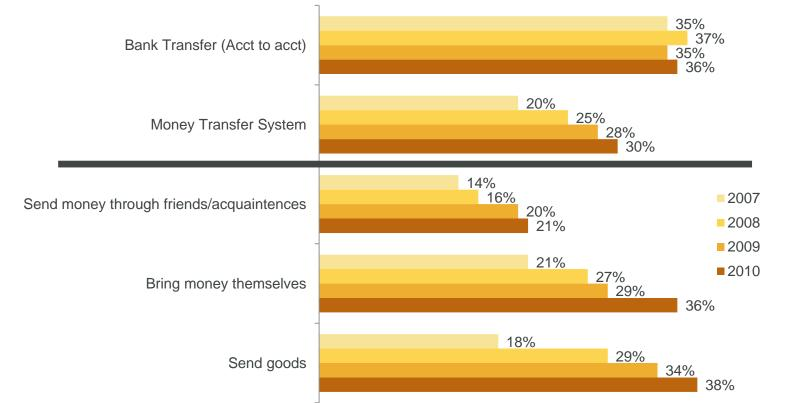
GALLUP

RECEIVING INTERNATIONAL REMITTANCES -CHANNELS

Money through a bank Money through money transfer service Money through friends, family, or other people Bring money themselves Parcels or goods Some other way

MOLDOVA: METHOD OF TRANSFER

Informal Channels being used more, in addition to Formal Channels



Question: What kind of help do they (your family members or relatives who have gone abroad) provide? (multiple responses)

Copyright © 2010 Gallup, Inc. All rights reserved.



SENDING INTERNATIONAL REMITTANCES – MIGRANTS AND NATIVE BORN

Migrants	Native Born
20%	2%

In the past 12 months, did this household SEND help in the form of money or goods from another individual living inside this country, living in another country, both, or neither?

